

VI. Bridge Rectifier

1.5A SMD Glass Passivated Bridge Rectifier (Low Profile Type) DF15005SL~DF1510SL (Package: DFS)

FEATURES

- · Glass passivated die construction
- Reliable low cost construction utilizing molded plastic technique
- · High surge current capability
- · Small size, simple installation
- Plastic material UL Recognition Flammability Classification 94V-0

MECHANICAL DATA

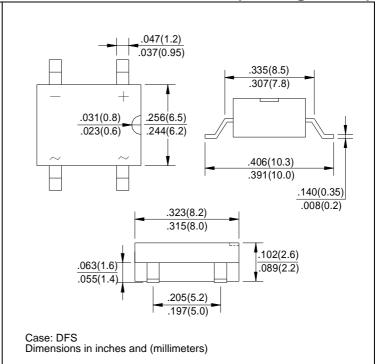
· Case: Molded plastic

· Terminals : Plated terminals

· Polarity: Polarity symbols marked on body

Mounting position : AnyHandling precaution : None

• Weight: 0.38 grams



Ratings & Electrical Characteristics

Ratings at 25 ambient temperature unless otherwise specified. Single phase half-wave 60 Hz, resistive or inductive load, for capacitive load current derate by 20%.

Characteristics	Symbol	DF 15005SL	DF 1501SL	DF 1502SL	DF 1504SL	DF 1506SL	DF 1508SL	DF 1510SL	Units
Maximum recurrent peak reverse voltage	V_{RRM}	50	100	200	400	600	800	1000	Volts
Maximum RMS voltage	V _{RMS}	35	70	140	280	420	560	700	Volts
Maximum DC blocking voltage	V_{DC}	50	100	200	400	600	800	1000	Volts
Maximum average forward rectified current at Ta = 40	lo	1.5							Amps
Peak forward surge current, 8.3ms single half sine-wave superimposed on rated load, (JEDEC Method)	I _{FSM}	50.0							Amps
Maximum instantaneous forward voltage drop per element at 1.5A	V _F	1.1							Volts
Maximum DC reverse current Tj= 25 at rated DC blocking voltage Tj= 125	I _R	10 500							μΑ
I ² t Rating for Fusing (t<8.3ms)	l ² t	10.4							A^2s
Typical junction capacitance per element (Note 1)	Cj	25							PF
Typical thermal resistance (Note 2)	Rth-JA	40							/ W
Operating junction and storage temperature range	Tj, Tstg			-5	55 to +15	50			

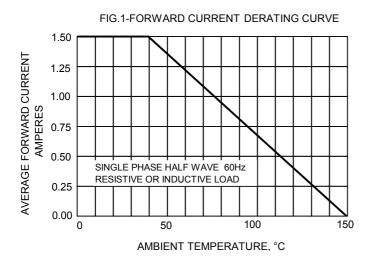
Notes:

^{1.} Measured at 1.0 MHz and applied reverse voltage of 4.0 volts D.C.

^{2.} Thermal resistance junction to ambient mounted on PC Board with 13.0 x 13.0 mm copper pads.



Ratings and Characteristic Curves of DF15005SL~DF1510SL



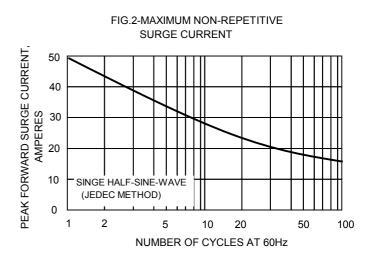


FIG.3-TYPICAL JUNCTION CAPACITANCE

100

100

100

TJ=25°C,f=1MHz

1.0

0.1

1.0

1.0

REVERSE VOLTAGE,(VOLTS)

